

May 2017 Commissioned by

#217117

D-Link Systems, Inc.

# D-Link DXS-3400-24TC 10GbE Stackable Managed Switch

Performance Comparison Versus NETGEAR M4300-24X

## **EXECUTIVE SUMMARY**

Stackable 10GbE managed switches provide scalability and flexibility in a compact form factor. 10GbE ports provide high-bandwidth connections for server or stacking connections. High-availability (HA) features also play an important role.

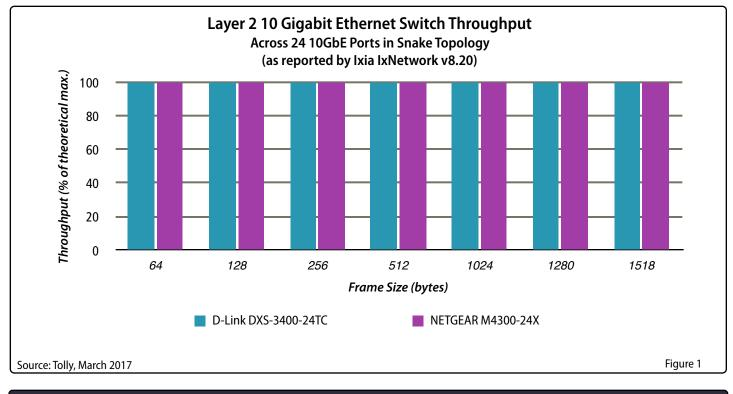
D-Link Systems commissioned Tolly to evaluate its DXS-3400-24TC 10GbE switch and compare that to a NETGEAR M4300-24X. Both switches offer 24 ports of 10 Gigabit Ethernet. Performance tests measured L2 throughput, latency and MAC address collision avoidance.

The D-Link Systems switch matched the throughput and latency of the NETGEAR switch. Furthermore, the D-Link switch offers HA features such as dual-modular power supply units (PSU) and modular fans. ....<continued on next page>

# THE BOTTOM LINE

The D-Link DXS-3400-24TC delivers:

- **1** Line-rate L2 throughput across all 10GbE ports equivalent to the competing switch
- 2 Latency that is identical to the competing switch
- **3** Dramatically lower MAC collision rates than the competing switch
- **4** HA features such as dual, redundant PSUs and modular, hot-swappable fans







The D-Link and NETGEAR switches provide 24 10GBASE-T connections and 4 10GbE combo ports that can be used in place of four 10GBASE-T ports. Both switches offer 240Gbps of total switch throughput.

See the Test Methodology section for additional details about the systems under test and the specifics of the tests.

### L2 Throughput and Latency

Industry-standard RFC 2544 Throughput tests of multiple frame sizes, from 64-bytes to 1518-bytes, proved that the D-Link DXS-3400 switch delivers the same line-rate L2 throughput for each port as the competing switch. See Figure 1.

Latency tests showed that the D-Link switch results matched those of the NETGEAR switch. See Figure 2.

### **MAC Address Collision**

In order to function properly, switches need to learn the stations addresses, known as MAC addresses, of all the devices communicating across the switch. It is important that switches do not overwrite active addresses and "lose" the address. This could occur if the MAC address storage is not large enough or possibly if the hashing algorithm used for storing addresses causes a new address to overwrite an old one.

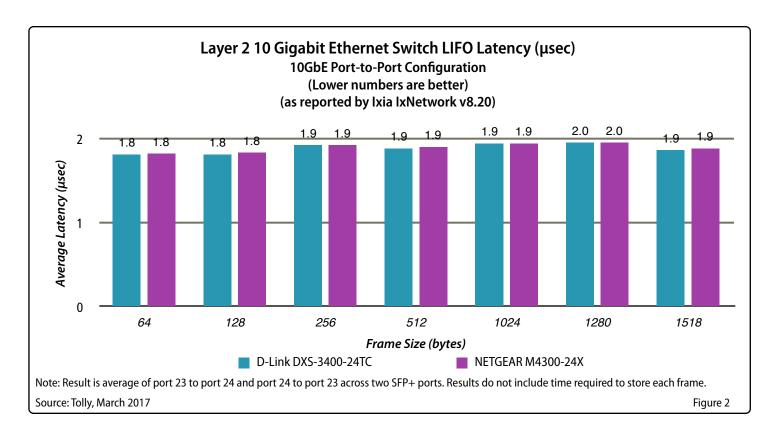
The NETGEAR switch specification states a MAC table size of 16K addresses and it was tested at that level. The D-Link switch specification states a MAC table size of 48K and it was tested with 32K addresses.

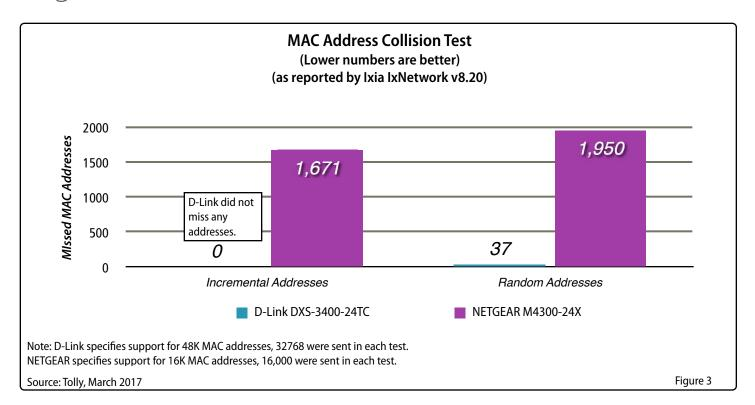
The switches were tested first using MAC addresses that were incremented and then tested again with randomly generated MAC addresses.



In the incremental MAC test, the D-Link switch did not miss any addresses. This compared with 1,671 missed for NETGEAR.

With the random test, the D-Link switch missed 37 addresses. NETGEAR missed 1,950 addresses. See Figure 3.





## **ATIS Weighted Power**

Tolly.

Finally, Tolly engineers evaluated the power consumption of the switches. The ATIS approach dictates that the power consumption of the switch be measured at different levels of activity. A lower ATIS value is a better result indicating lower power consumption.

The ATIS value for the D-Link switch was 114.52Watts while the ATIS value for the NETGEAR switch was 104.64Watts.

#### TEER

The Telecommunications Energy Efficiency Ratio - or TEER - looks at power consumption as it compares to throughput. With TEER, a higher number is better as it indicates more throughput for energy consumed.

The D-Link switch delivered a TEER value of 2.10Gbps/Watt while the TEER value for the NETGEAR switch was 2.29Gbps/Watt.

# Test Setup & Methodology

Switches under test were managed 10GbE switches and provided 24 ports of 10Gigabit Ethernet connectivity. See Table 2.

All performance testing used all available 10GbE ports. Default device configurations were used as the basis for all tests.

## Performance

Tests were run using an Ixia FlexAP10GE16S module installed in an optixia XM2 chassis running Ix0S version 8.2. Throughput tests were run using "snake" topology where traffic from one Ixia port entered an SFP+ port and than transited all 10GBASE-T ports in a port-to-port fashion before existing the switch via a second SFP+ port. IxNetwork V8.20 was used for all tests. Latency tests used two ports on the switch under test as port to port.

## L2 Throughput & Latency Tests

The RFC 2544 templates were used for all throughput and latency tests. All tests were run using the following frame sizes: 64-, 128-, 256-, 512-, 1024-, 1280-, and 1518-bytes of layer 2 traffic. All tests were run three times for a duration of one minute each. The average of the three runs was reported.

For the throughput test, the constant loading traffic profile was used with a loss tolerance of zero frame loss.

For the latency test, the constant loading traffic profile was used and the rate was set to 100%. LIFO (last-in, first-out) latency was measured using two 10GbE ports. The LIFO measurements do not include the time required to store the frame.



Tolly engineers benchmarked the power
consumption of each solution using all
available ports and one power supply.

Testing was conducted in accordance with ATIS document ATIS-0600015.03.2009 -Energy Efficiency for Telecommunication Measurement and Reporting for Router and Ethernet Switch Products. In the ATIS weighted energy consumption, a lower value is better.

Note: Systems tested with single power supply. ATIS weighted power is calculated by as 80% of the 10% load value plus 10% each of the idle and 100% load values. For idle, ports are active (green LED) but no traffic is running. For TEER, higher numbers are better as it indicates greater throughput

> The iMIX profile in Ixia: (framesize:weight) as 64:7, 570:4, 1518:1

> Power was measured using a WattsUp Pro power meter.

#### TEER

Telecommunications Energy Efficiency Ratio (TEER) is defined as a ratio of maximum demonstrated throughput (Td) to ATIS weighted power (energy consumption rate) Pw. TEER = Td / Pw. For example, the D-Link DXS-3400-24TC demonstrated 240Gbps maximum throughput. So Td = 240Gbps. The ATIS weighted power consumption was 114.52Watts. So Pw = 114.52. As a result, the D-Link DXS-3400-24TC switch's TEER is 240 / 114.52 = 2.0957 Gbps/Watt.

Tolly.com

Table 1



per Watt.

Source: Tolly, March 2017

These tests were designed to illustrate

whether the device could accommodate

large numbers of MAC (station) addresses

in its internal tables. The test had two parts. Incremental: 16K/32K MAC addresses with

incremental values were transmitted into

the switch; Random: 16K/32K randomly-

generated MAC addresses were

transmitted into the switch. At the end of each test, engineers reviewed the MAC

address table to determine how many addresses were stored. Ixia IxNetwork was

used to generate random MAC addresses.

**Power Consumption** 

ATIS

MAC Collision Tests

10 Gigabit Ethernet Switch Power Consumption								
Solution	Power Consumption (W) at ATIS Traffic Loads (lower is better)			ATIS Weighted Average Power (WATIS) (lower is better)	TEER (Gbps/Watt)			
	Idle	10%	100%					
D-Link DXS-3400-24TC	114.4	114.4	115.6	114.52	2.10			
NETGEAR M4300-24X	103.3	104.1	110.3	104.64	2.29			

Equipment: Methodology for

Vendor

D-Link

Systems

NETGEAR

DXS-3400-2

4TC

XSM4324C

S-100NES

24

24

Full-size

Half-size

10 Gigabit Ethernet Stackable, Managed Switches Under Test										
ct	Vendor SKU	10GbE Ports	Rack Size	High-Availability: Power Supply Unit (PSU) Options	High- Availability: Fan Options	Firmware	10GbE Connection Not			

2.00.0009

12.0.2.10

Two modular PSUs Hot-swappable

modular fans

Embedded

fixed fan

(tested with one)

One modular PSU

Note: Switches tested with one power supply.

Product

D-Link

DXS-3400-24TC

NETGEAR

M4300-24X

Source: Tolly, March 2017

Table 2

#### **Test Equipment Summary** The Tolly Group gratefully acknowledges the providers of test equipment/software used in this project. Vendor Product Web Ixia XM2 chassis ixia IxOS 8.20.1300.2 TESTED FlexAP10GE16S module (10GbE) lxia www.ixiacom.com **IxNetwork Version:** 8.20.1063.32 EA-Patch1 SIEMON Siemon http://www.siemon.com

**Cable Infrastructure** 

otes

24-port 10GBASE-T copper

4-port shared 10GBASE-X SFP

24-port 10GBASE-T copper

4-port shared 10GBASE-X SFP

## **About Tolly**

Tolly.

The Tolly Group companies have been delivering world-class IT services for more than 25 years. Tolly is a leading global provider of third-party validation services for vendors of IT products, components and services.

You can reach the company by E-mail at sales@tolly.com, or by telephone at +1 561.391.5610.

Visit Tolly on the Internet at: http://www.tolly.com

## Interaction with Competitor

In accordance with Tolly's Fair Testing Charter, Tolly personnel invited NETGEAR to participate in the testing. NETGEAR responded and was provided with test plans and reviewed their results. NETGEAR did not have any comments on their results.

For more information on the Tolly Fair Testing Charter, visit:

http://www.tolly.com/FTC.aspx



## **Terms of Usage**

This document is provided, free-of-charge, to help you understand whether a given product, technology or service merits additional investigation for your particular needs. Any decision to purchase a product must be based on your own assessment of suitability based on your needs. The document should never be used as a substitute for advice from a qualified IT or business professional. This evaluation was focused on illustrating specific features and/or performance of the product(s) and was conducted under controlled, laboratory conditions. Certain tests may have been tailored to reflect performance under ideal conditions; performance for their own networks.

Reasonable efforts were made to ensure the accuracy of the data contained herein but errors and/or oversights can occur. The test/ audit documented herein may also rely on various test tools the accuracy of which is beyond our control. Furthermore, the document relies on certain representations by the sponsor that are beyond our control to verify. Among these is that the software/ hardware tested is production or production track and is, or will be, available in equivalent or better form to commercial customers. Accordingly, this document is provided "as is," and Tolly Enterprises, LLC (Tolly) gives no warranty, representation or undertaking, whether express or implied, and accepts no legal responsibility, whether direct or indirect, for the accuracy, completeness, usefulness or suitability of any information contained herein. By reviewing this document, you agree that your use of any information contained herein is at your own risk, and you accept all risks and responsibility for losses, damages, costs and other consequences resulting directly or indirectly from any information or material available on it. Tolly is not responsible for, and you agree to hold Tolly and its related affiliates harmless from any loss, harm, injury or damage resulting from or arising out of your use of or reliance on any of the information provided herein.

Tolly makes no claim as to whether any product or company described herein is suitable for investment. You should obtain your own independent professional advice, whether legal, accounting or otherwise, before proceeding with any investment or project related to any information, products or companies described herein. When foreign translations exist, the English document is considered authoritative. To assure accuracy, only use documents downloaded directly from Tolly.com. No part of any document may be reproduced, in whole or in part, without the specific written permission of Tolly. All trademarks used in the document are owned by their respective owners. You agree not to use any trademark in or as the whole or part of your own trademarks in connection with any activities, products or services which are not ours, or in a manner which may be confusing, misleading or deceptive or in a manner that disparages us or our information, projects or developments.